

This Guide is for all Truck Guard Models, including (where applicable):
Aero
Defender
Texas
Big Texas
Road Train
Super Road Train

Thank you for choosing HERD!

For assistance call 1-888-543-4373

www.HERD.com

Truck I.D.	Truck Models
HUCK I.D.	
FL38	Freightliner
	Coronado SD /
	122SD Bolt-on Tow
	Hooks - SFA

## Important

- Herd Truck Guards are vehicle "Make & Model" specific. Use of a Truck Guard on a vehicle other than the model it was designed for will constitute improper use of the product and may void warranty.
- Unless otherwise specified, Grade 8 or Class 10.9 hardware is to be used. For the purposes of these instructions, OEM hardware means the truck's original factory hardware.
- For further detail of warranty coverage and warranty repair information visit <u>www.HERD.com</u>.

## **General Safety**

- Take time to fully read the instructions before installing the Herd Truck Guard.
- At all times exercise safe work shop practices, wear steel toe boots and safety glasses during installation.
- Parts and components of the Herd Truck Guard can be heavy, handle with care to avoid injuries.
- Respect power tools and use them as advertised.

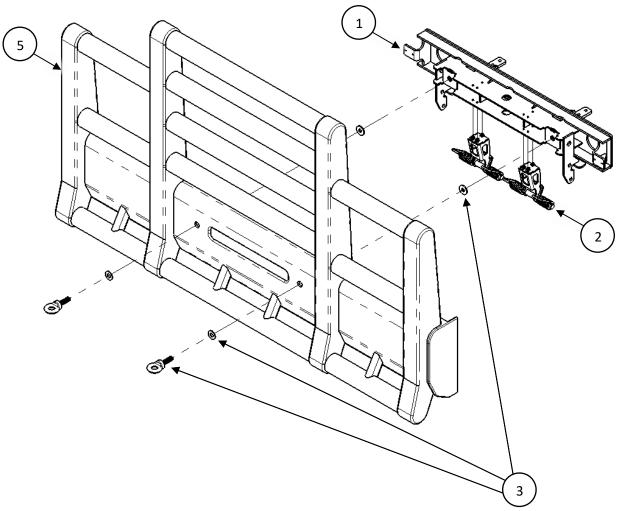


Figure 1 – Captive Eye Bolt Latching System

Table 1: Parts and Hardware Included

Item No	Part No	Description	Qty
1	BR-FL35-AT (Only with Aero, Road Train, Super Road Train, Texas, & Big Texas Versions) Or BR- FL35-FLT (Only with Defender Version)	BRACKET, Freightliner Classic & FLD120 - SFA	1
2	1MPA027 (Only with Aero, Road Train, Super Road Train, Texas, & Big Texas Versions) Or 1MPA024 (Only with Defender Version)	ASSY - LEGACY LIFT ASSIST	2
3	7-EYEBOLT KIT	CAPTIVE EYEBOLT ASSEMBLY	2
5	HERD TRUCK GUARD	TRUCK GUARD APPEARANCE MAY VARY BY SKU	1
*6	W-9SH	SHIM - U SHAPE, 0.128" THICK	8
*7	W-8SH	SHIM - U SHAPE, 0.064" THICK	8
*8	500167	NUT-NYLOCK 1/2-13 NC GR8 YZP	9
*9	500091	BOLT-HEX 1/2-13X4 NC GR8 YZP	6
*10	500089	BOLT-HEX 1/2-13X3 NC GR8 YZP	3
*11	500206	WASHER-FLAT 1/2 SAE GR8 YZP	18

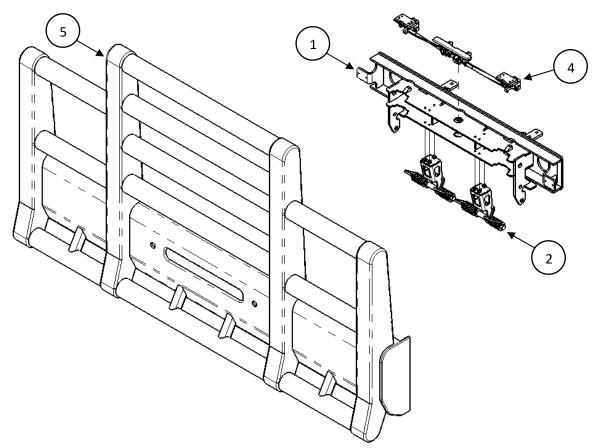
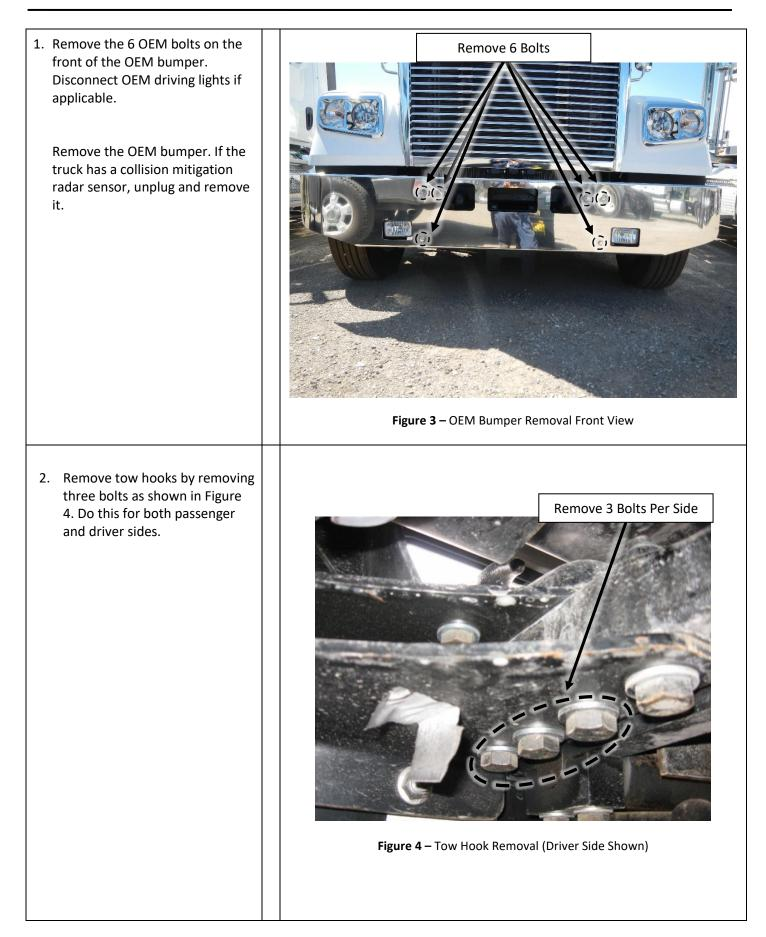


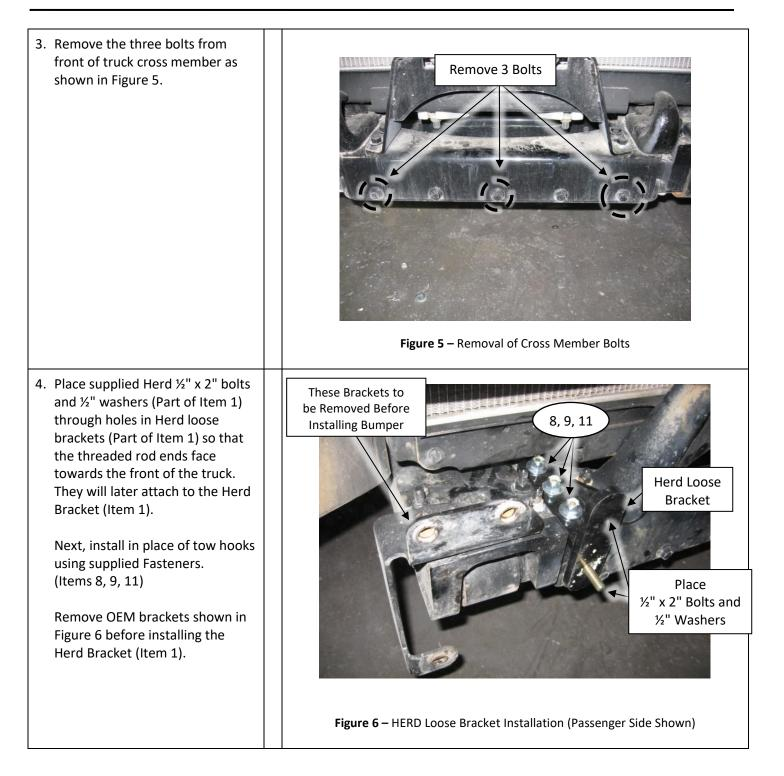
Figure 2 – Slam Latch Latching System

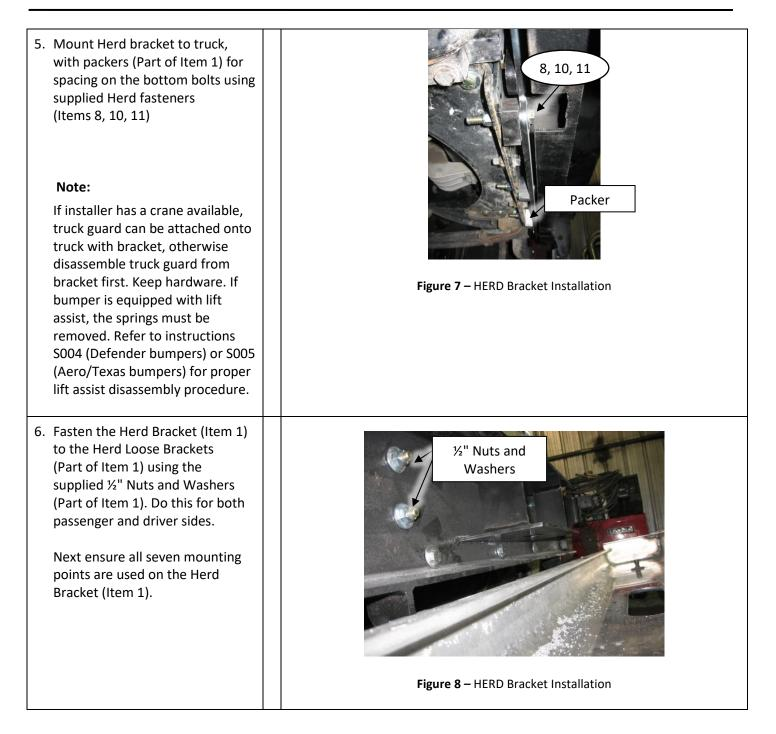
<b>Table 2: Parts and Hardware I</b>	included
--------------------------------------	----------

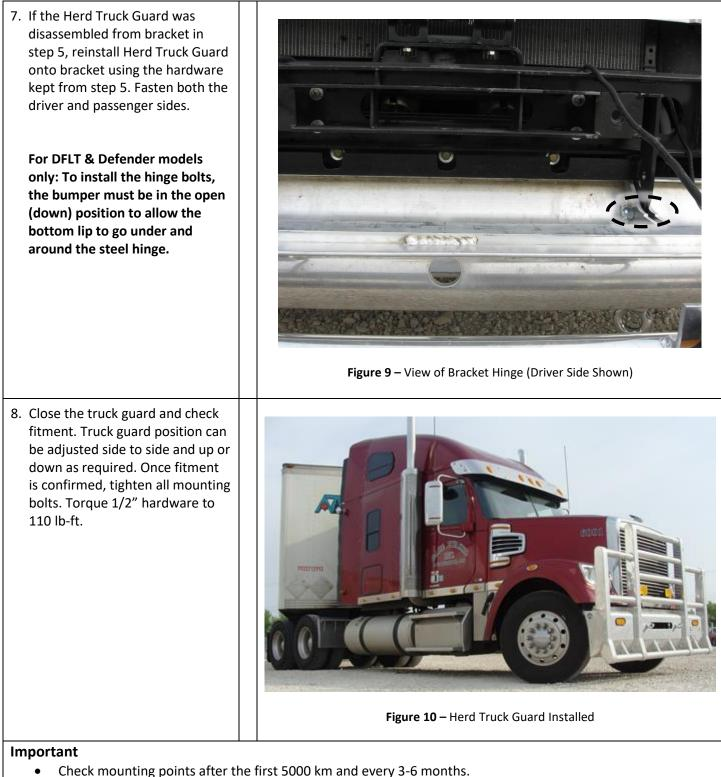
Item No	Part No	Description	Qty
1	BR-FL35-AT (Only with Aero, Road Train, Super Road Train,	BRACKET, Freightliner Classic & FLD120 - SFA	
	Texas, & Big Texas Versions)		
	or		
	BR- FL35-FLT (Only with Defender Version)		
	1MPA027 (Only with Aero, Road Train, Super Road Train,		
2	Texas, & Big Texas Versions)	ASSY - LEGACY LIFT ASSIST	
	or		
	1MPA024 (Only with Defender Version)		
4	4-MC-SLA-A	ASSY- LEGACY SLAM LATCH	1
5	HERD TRUCK GUARD	TRUCK GUARD APPEARANCE MAY VARY BY SKU	1
*6	W-9SH	SHIM - U SHAPE, 0.128" THICK	8
*7	W-8SH	SHIM - U SHAPE, 0.064" THICK	8
*8	500167	NUT-NYLOCK 1/2-13 NC GR8 YZP	9
*9	500091	BOLT-HEX 1/2-13X4 NC GR8 YZP	6
*10	500089	BOLT-HEX 1/2-13X3 NC GR8 YZP	3
*11	500206	WASHER-FLAT 1/2 SAE GR8 YZP	18

Items marked with \* are not shown in Figure 2 above









- If this truck guard is equipped with Legacy Herd Slam Latch, periodic adjustment is required. Refer to Legacy
- If this truck guard is equipped with Legacy Herd Slam Latch, periodic adjustment is required. Refer to Legacy Slam Latch Installation adjustment instructions to properly adjust your Slam Latch.
- The drop-forged eyebolts are an integral part of the strength of Herd Truck Guards. When tightened firmly, they will minimize vibration and provide superior impact resistance.
- To help maintain the factory finish, avoid acid wash.